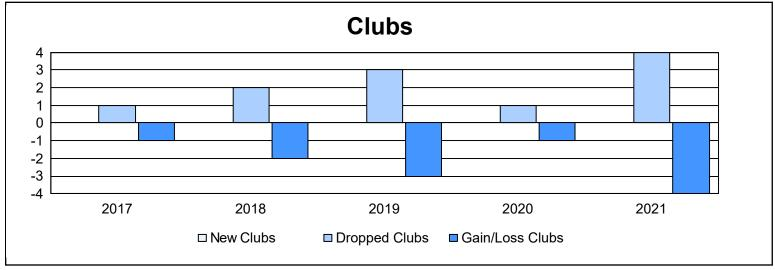
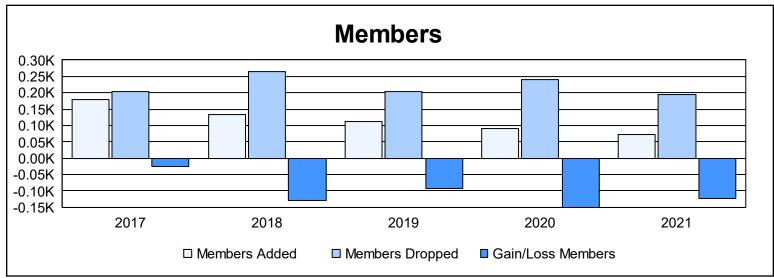
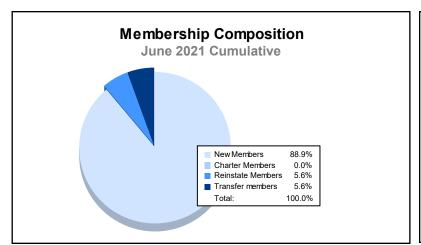
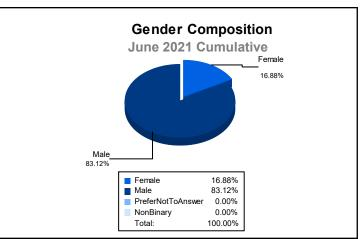
District 330 C As of June 2021 Cumulative

Year	New Clubs	Dropped Clubs	Gain/ Loss Clubs	New Members	Charter Members	Reinstate Members	Transfer Members	Total Member Added	Total Members Dropped	Gain/ Loss Members
2016-2017	0	1	-1	172	0	4	3	179	205	-26
2017-2018	0	2	-2	98	0	3	33	134	264	-130
2018-2019	0	3	-3	106	0	4	3	113	204	-91
2019-2020	0	1	-1	82	0	4	4	90	240	-150
2020-2021	0	4	-4	64	0	4	4	72	195	-123
Average	0	2	-2	104	0	4	9	118	222	-104









MBR0065 Page 2 of 2 5/10/2022 2:54:12AM